

Making your usual drive much safer. ITS Connect is a technology that addresses people's wishes.

ITS Connect supports your safe driving with providing the information of oncoming car or pedestrians at the intersection by connecting the cars and traffic signals.



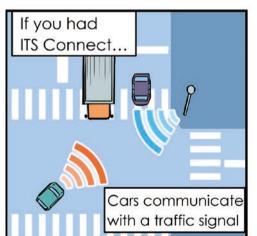
When you turn right at an intersection...

You suddenly see a car from behind a car. Have you had such a heart-stopping experience?









You can know there is a car coming from a blind spot.






If the driver turns right, ITS Connect alerts you being aware of an oncoming car from blind spot, or pedestrians.


While stopping at a red light

Have you ever had other drivers honk their horn at you when the light turned green?









And you can know how long to wait.







ITS Connect tells you approximately how long to wait.


When an ambulance comes from behind you

Have you ever struggled to give way?









ITS Connect displays the direction of the ambulance and the distance.






Even in traffic congestion and noise, you will see the location and direction of ambulance.

On an expressway

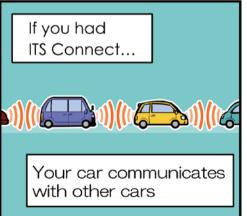
You put on the brakes too frequently because you are hard to gauge the distance in front of you.







ACC: Adaptive Cruise Control: driving at a fixed speed, controlling the distance between the car ahead



You can stay the optimal distance from the car ahead, with the CACC.



CACC: Cooperative Adaptive Cruise Control: Adjustment of the distance between cars using information provided by the preceding car



ITS Connect communicates with the car ahead of you, enabling you to follow the car more comfortably.

ITS Connect Promotion Consortium / Member List

Board Members

DENSO CORPORATION Hitachi, Ltd. KYOCERA Corporation Renesas Electronics Corporation Sumitomo Electric Industries, Ltd. TOYOTA MOTOR CORPORATION TOYOTA TSUSHO CORPORATION

Regular Members

ALPS ALPINE CO., LTD.
ANRITSU CORPORATION
FUJITSU LIMITED
Hino Motors, Ltd.
ISUZU MOTORS LIMITED
JRC Mobility Inc.
JVCKENWOOD Corporation

Mazda Motor Corporation
Micware Co., Ltd.
MITSUBISHI ELECTRIC CORPORATION
NIPPON SIGNAL CO.,LTD.
Oki Electric Industry Co., Ltd.
Panasonic Automotive Systems Co.,Ltd.
Panasonic Cycle Technology Co., Ltd.

Socionext Inc.
SUZUKI MOTOR CORPORATION
Toshiba Information Systems (Japan) Corporation
Transportation Research Institute Co.,Ltd.
UD Trucks Corporation Co., Ltd.

Special Members

National Police Agency
Ministry of Internal Affairs and
Communications
Ministry of Economy, Trade and
Industry
Ministry of Land, Infrastructure,
Transport and Tourism/Road
Bureau
Ministry of Land, Infrastructure,
Transport and Tourism/Logistics
and Road Transport Bureau

Association of Radio Industries and Businesses
Highway Industry Development
Organization
ITS Japan
ITS Technology Enhancement
Association
Japan Automobile Importers
Association
Japan Automobile Manufacturers
Association, Inc.

Japan Auto Parts Industries Association
Japan Electronics and Information Technology
Industries Association
National Institute of Advanced Industrial Science
and Technology
National Institute of Information and
Communications Technology
UTMS Society of Japan
Vehicle Information and Communication System
Center

As of June 2025

CONNECT

ITS Connect Promotion Consortium

3-13, Konan 2-chome, Minato-ku, Tokyo https://www.itsconnect-pc.org/

Notes;

(1) ITS Connect is a system that operates by receiving data from compatible devices installed on roads (at intersections) and communication devices installed in vehicles.

The system operates only where there are communications means in the vicinity of vehicles (ITS Connect compatible roadside devices, vehicles equipped with onboard devices, etc.).

- Connect compatible roadside devices, vehicles equipped with onboard devices, etc.). ((2) The system uses wireless communications, and radio wave conditions or other circumstances
- nay cause: (i)Failure to provide proper displays or information, and (ii) Inability to convey information relating
- to one's own vehicle to other communications parties in the area.

 (3) Information provided by ITS Connect is only a support function. Guidance information should not

be excessively relied on, and drivers must pay attention to road conditions and drive safely at all times.

Proper displays and information may not be provided depending on the status or breakdown of other communications parties' devices (including ITS Connect compatible roadside devices and

vehicles with onboard devices), suspension of functions because of maintenance, or the status of

one's own vehicle.
(5) It is assumed that ITS Connect compatible devices will be used in Japan only.